UNITED STATES SECURITIES AND EXCHANGE COMMISSION

WASHINGTON, D.C. 20549

FORM 8-K

CURRENT REPORT PURSUANT TO SECTION 13 OR 15(D) OF THE SECURITIES EXCHANGE ACT OF 1934

Date of Report (Date of earliest event reported): May 17, 2017

AMICUS THERAPEUTICS, INC.

(Exact Name of Registrant as Specified in Its Charter)

Delaware

(State or Other Jurisdiction of Incorporation)

001-33497

1 Cedar Brook Drive, Cranbury, NJ

(Address of Principal Executive Offices)

(Commission File Number)

71-0869350 (IRS Employer Identification No.)

08512 (Zip Code)

Registrant's telephone number, including area code: (609) 662-2000

(Former Name or Former Address, if Changed Since Last Report.)

Check the appropriate box below if the Form 8-K filing is intended to simultaneously satisfy the filing obligation of the registrant under any of the following provisions:

o Written communications pursuant to Rule 425 under the Securities Act (17 CFR 230.425)

o Soliciting material pursuant to Rule 14a-12 under the Exchange Act (17 CFR 240.14a-12)

o Pre-commencement communications pursuant to Rule 14d-2(b) under the Exchange Act (17 CFR 240.14d-2(b))

o Pre-commencement communications pursuant to Rule 13e-4(c) under the Exchange Act (17 CFR 240.13e-4(c))

Indicate by check mark whether the registrant is an emerging growth company as defined in Rule 405 of the Securities Act of 1933 (§230.405 of this chapter) or Rule 12b-2 of the Securities Exchange Act of 1934 (§240.12b-2 of this chapter).

Emerging growth company o

If an emerging growth company, indicate by check mark if the registrant has elected not to use the extended transition period for complying with any new or revised financial accounting standards provided pursuant to Section 13(a) of the Exchange Act. o

Item 8.01. Other Events.

The senior management of Amicus Therapeutics, Inc. (the "Company") is using the presentation attached as Exhibit 99.1 to this Current Report in its current meetings with investors and analysts.

Item 9.01. Financial Statements and Exhibits.

(d) Exhibits: The Exhibit Index annexed hereto is incorporated herein by reference.

Exhibit No.

99.1	Presentation Materials — Corporate Overview (May 2017)	

Description

SIGNATURES

Pursuant to the requirements of the Securities Exchange Act of 1934, the registrant has duly caused this report to be signed on its behalf by the undersigned hereunto duly authorized.

Amicus Therapeutics, Inc.

Date: May 17, 2017

By: /s/ ELLEN S. ROSENBERG

Ellen S. Rosenberg General Counsel and Corporate Secretary


3

EXHIBIT INDEX

Exhibit No.		Description
99.1	Presentation Materials — Corporate Overview (May 2017)	
	4	







May 2017

Safe Harbor

This presentation contains "forward-looking statements" within the meaning of the Private Securities Litigation Reform Act of 1995 relating to preclinical and clinical development of our product candidates, the timing and reporting of results from preclinical studies and clinical trials, the prospects and timing of the potential regulatory approval of our product candidates, commercialization plans, financing plans, and the projected cash position for the Company. In particular, this presentation relates to the preclinical and preliminary clinical data from a global Phase 1/2 study (ATB200-02) to investigate ATB200/AT2221. The inclusion of forward-looking statements arising from this preliminary data and study should not be regarded as a representation by us that any of our plans will be achieved. Any or all of the forward-looking statements in this presentation may turn out to be wrong and can be affected by inaccurate assumptions we might make or by known or unknown risks and uncertainties. For example, with respect to statements regarding the goals, progress, timing, and outcomes of discussions with regulatory authorities, and in particular the potential goals, progress, timing, and results of preclinical studies and clinical trials, actual results may differ materially from those set forth in this release due to the risks and uncertainties inherent in our business, including, without limitation: the potential that results of clinical or preclinical studies indicate that the product candidates are unsafe or ineffective; the potential that it may be difficult to enroll patients in our clinical trials; the potential that regulatory authorities, including the FDA, EMA, and PMDA, may not grant or may delay approval for our product candidates; the potential that we may not be successful in commercializing Galafold in Europe or our other product candidates if and when approved; the potential that preclinical and clinical studies could be delayed because we identify serious side effects or other safety issues; and the potential that we will need additional funding to complete all of our studies. Further, the results of earlier preclinical studies and/ or clinical trials may not be predictive of future results for any of our product candidates, including ATB200/AT2221 and SD-101. The preliminary data and Phase 1/2 study investigating ATB200/AT2221 discussed herein is inherently preliminary and early in the study, derived from a limited patient set, and later trial results with this patient set or others may not be consistent with these preliminary results. With respect to statements regarding projections of our cash position, actual results may differ based on market factors and our ability to execute operational and budget plans. In addition, all forward-looking statements are subject to other risks detailed in our previous filings with the SEC and in our Annual Report on Form 10-K for the year ended December 31, 2016. You are cautioned not to place undue reliance on these forward-looking statements, which speak only as of the date hereof. All forward-looking statements are qualified in their entirety by this cautionary statement, and we undertake no obligation to revise or update this presentation to reflect events or circumstances after the date hereof.



Building a Top Global Biotech in Devastating Rare Diseases

Galaf (migalastat FIRST ORAL PRECISION I FOR FABRY DISEA) PR IN C	3 OGRAMS LINIC IN 3 RARE DISEASES	1 BREAKTHROUGH THERAPY DESIGNATION
WORLD CLASS SCIENCE & DRUG DEVELOPMENT	ATB200/A NOVEL TREATMEN FOR POMPE IN	T PARADIGM	TREATING PATIENTS IN 24 COUNTRIES
Two Phase 3 PROGRAMS (FABRY & EB)	\$3B+ MARKET OPPORTUNITY FOR CURRENT PIPELINE	PROTEIN ENGINEERING GLYCOBIOLOG	



2017 Key Strategic Priorities

We Remain Sharply Focused on FIVE Key Strategic Priorities as We Continue to Build a Top Global Biotechnology Company Focused on Rare Devastating Diseases

Advance International Galafold Launch

Submit Japanese New Drug Application (J-NDA) for Migalastat

Establish Definitive Proof of Concept for ATB200/AT2221 with Clear Path to Registration for Pompe Disease


Successfully Complete Phase 3 EB Study

Maintain Financial Strength

Amicus

Our Vision – Maximizing Impact on Patients to Drive Shareholder Value





Galafold™ (Migalastat) Precision Medicine for Fabry Disease

Continue Launch Execution and Geographic Expansion

Fabry Disease Overview

Fabry Disease is a Fatal Genetic Disorder that Affects Multiple Organ Systems

Leading Causes of Death

TRANSIENT ISCHEMIC ATTACK (TIA) & STROKE¹

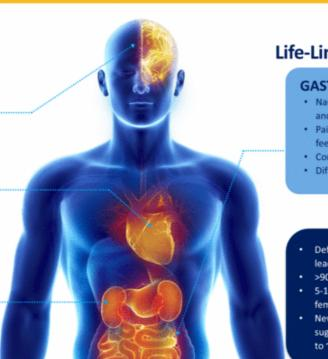
HEART DISEASE²

- Irregular heartbeat (fast or slow)
- Heart attack or heart failure
- Enlarged heart

KIDNEY DISEASE³

- Protein in the urine
- Decreased kidney function
- Kidney failure

1. Desnick R, et al. Ann Intern Med. 2003 2. Yousef Z, et al. Eur Heart J. 2013 3. Germain D. Orphanet J Rare Dis. 2010 4. Fabry Registry 2011



Life-Limiting Symptoms

GASTROINTESTINAL³

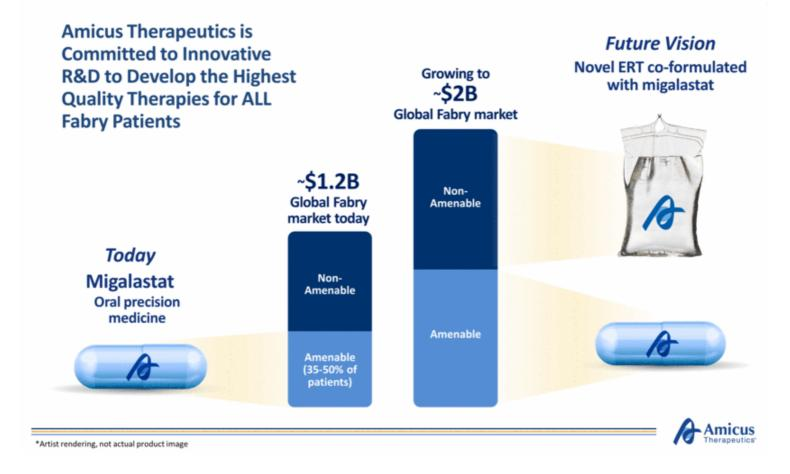
- Nausea, vomiting, cramping, and diarrhea
- Pain/bloating after eating, feeling full
- Constipation
- Difficulty managing weight

Key Facts

- Deficiency of α-Gal A enzyme leading to GL-3 accumulation
- >900 known mutations
- 5-10K diagnosed WW (51% female/49% male⁴)
- Newborn screening studies suggest prevalence of ~1:1000 to ~1:4000

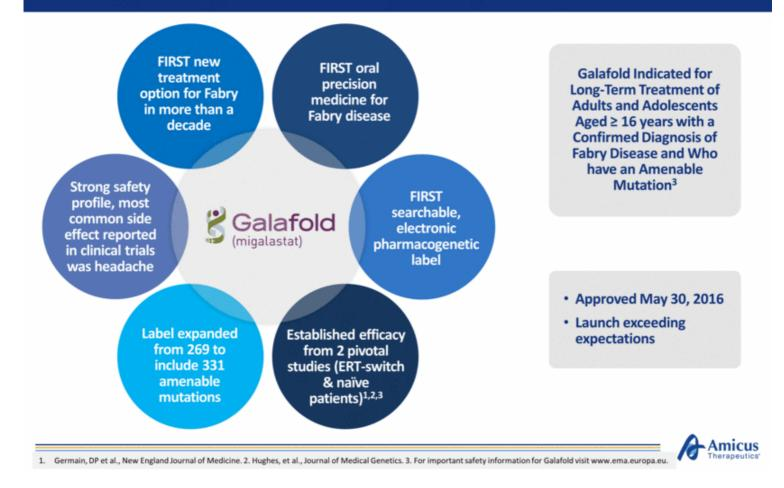


Precision Medicine Driven by a Patient's Genotype



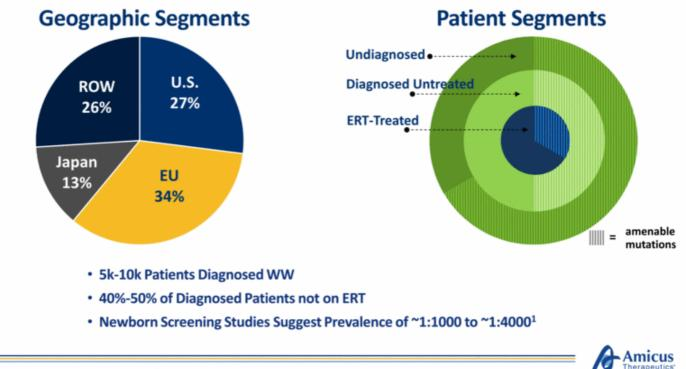
Galafold: Precision Medicine for Fabry Disease

Full EU Approval as First Oral Precision Medicine for Fabry Disease



Galafold Commercial Opportunity

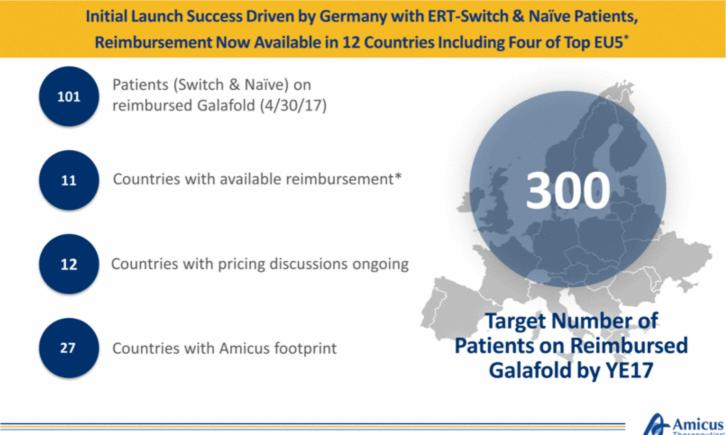
Prioritizing EU, Japan, and Other Large Fabry Markets to Address Patients with Amenable Mutations (35%-50% of Fabry Population)



1. Burton, LDN WORLD Symposium, 2012 Feb. Mechtler et al., The Lancet, 2011 Dec. Hwu et al., Hum Mutation, 2009 Jun. Spada et al., Am J Human Genet., 2006 Jul

Galafold: Precision Medicine for Fabry Disease

Successful International Launch Underway (as of 4/30/17)




*Commercial and Expanded Access Programs (EAPs)

Galafold: Precision Medicine for Fabry Disease

German Launch Update (as of 4/30/17)

Germany is an Important Indicator for EU Launch Success



IMPORTANT EARLY INDICATORS IN GERMANY

- Majority switch patients, but growing naïve segment
- ~45% share of amenable patients (switch and naïve)*
- Switches from both Fabrazyme & Replagal[™] commensurate with market share
- Male / female mix
- Most major centers prescribing
- Final price to be effective in 2Q17

*Market share assumptions based on estimated number of ERT-treated patients and naive patients with amenable mutations in Germany as of April 2017



UK Market Dynamics

Galafold Positioned for Success Following Positive Final NICE Publication and more than a Decade of Clinical Experience Among Largest Treatment Centers



MARKET DYNAMICS IN THE UK

- Funding effective May 23, 2017
- Highly concentrated at major centers
- Clinical experience at multiple sites
- ~450 ERT-treated patients
- 50%+ amenability rate projected*

"Migalastat has a lower total cost than ERT, and potentially provides greater health benefits than ERT."

-NICE Highly Specialised Technologies Guidance [HST4]**

Estimates based on detailed market mapping and physician chart reviews
 *Evidence-based recommendations on migalastat (Galafold) for treating Fabry disease in people over 16 - <u>www.nice.org.uk/guidance/hst4</u>



EU Launch Strategy

Focus on EU Top 5 Plus Key Mid-Sized EU Markets in 2017

INITIAL FOCUS ON TOP 5 COUNTRIES

- Launched in Germany, UK, Italy and France
- Spain reimbursement discussions underway
- ~2,000 Fabry patients treated
- ~70-75% of EU market value
- ~25% of global Fabry market

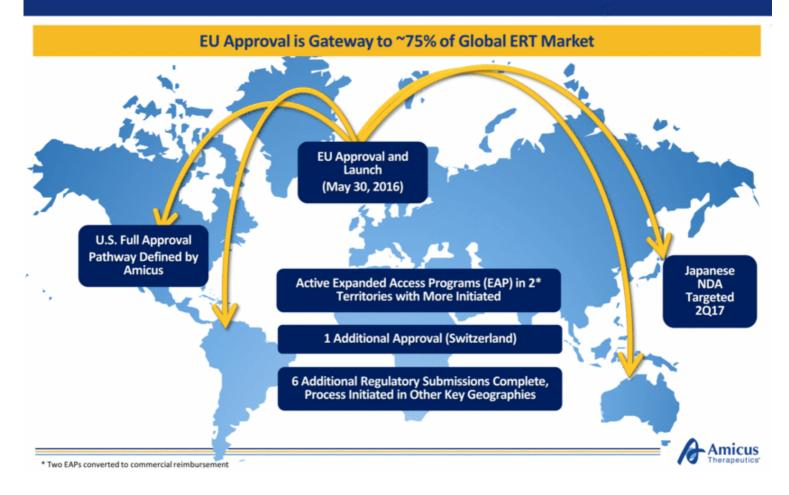
INVEST IN KEY MID-SIZED EU COUNTRIES AND SELECT EAP OPPORTUNITIES

- Austria, Nordics, Netherlands, Belgium, etc.
- ~10% of EU market value
- Selectively invest in key EAP markets



Galafold: Precision Medicine for Fabry Disease

Global Regulatory Strategy to Reach More Patients



Amicus Proprietary Fabry ERT

Building on Biologics Capabilities and CHART™ Platform to Develop Differentiated Novel ERT

Development status:

- Cell line transferred to manufacturer
- Preclinical data update in 2017

Fabry ERT Target Product Profile:

- Improved drug targeting to key tissues
- Significantly more potent dose delivery
- Co-formulation with chaperone to enhance stability
- Dosing flexibility





ATB200 Novel ERT for Pompe Disease

Establishing Human Proof of Concept and Validating Biologics Platform in 2017

Pompe Disease Overview

Pompe Disease is Heterogeneous Across a Broad Spectrum of Patients

Deficiency of GAA leading to glycogen accumulation

Respiratory and cardiac failure are leading causes of morbidity and mortality

Age of onset ranges from infancy to adulthood

5,000 – 10,000 patients diagnosed WW¹ Symptoms include muscle weakness, respiratory failure, and cardiomyopathy

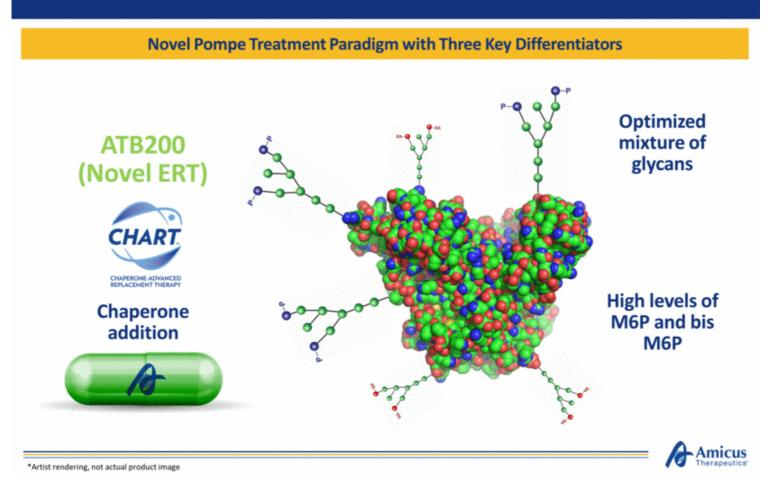
~\$800M+ Global Pompe ERT sales in FY15²



1. National Institute of Neurological Disorders and Stroke (NIH). 2. Sanofi Press Release & 10-K

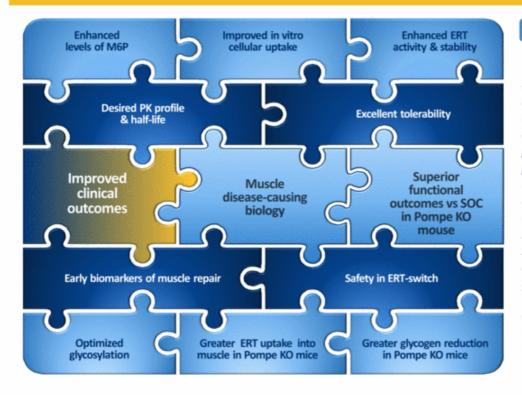


ATB200 + Chaperone: A Highly Differentiated Approach



Pompe Disease: A Complex Disease with Significant Unmet Needs

We've Made Great Strides and Expect to Address Key Remaining Questions in 2017



"The scientific findings and preclinical data are profound and shed new light on questions about the underlying cause of muscle damage and weakness in Pompe patients. Furthermore, these results provide a window into a potential underlying link among key muscular dystrophies, such as Pompe, Limb Girdle, and Duchenne. Amicus has been a pioneer in advancing the scientific understanding of Pompe disease and in developing nextgeneration therapies for patients."

clinical

preclinical

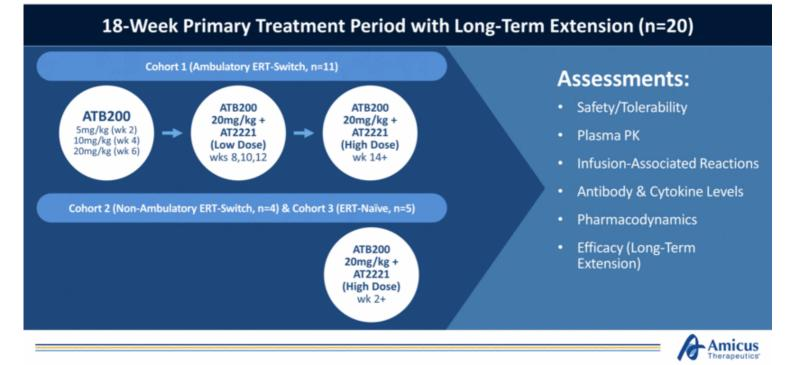
Grace K. Pavlath, Ph.D., Senior Vice President, Scientific Program Director of Muscular Dystrophy Association



key question

Phase 1/2 ATB200-02 Study Design

Phase 1/2 Clinical Study to Evaluate Safety, Tolerability, Pharmacokinetics (PK), and Pharmacodynamics (PD) of ATB200 + Chaperone (ATB200/AT2221)



6-Minute Walk Test (6MWT) Summary at Month 6 (n=9)

6MWT Distance Improved for Both ERT-Naïve Patients (Mean +52 Meters) and ERT-Switch Patients (Mean +38 Meters) at Month 6

6-Minute Walk Test (m): Month 6

Cohort	Baseline Mean (SD)	Change at Month 6 Mean (SD)
Cohort 3 ERT Naïve (n=2)	432 (68)	+52 (15)
Cohort 1 ERT Switch (n=7)	383 (103)	+38 (43)

6MWT Increased in 2/2 ERT-Naïve Patients and 6/7 ERT-Switch Patients



Other Motor Function Tests at Month 6 (n=9)

Other Motor Function Tests Show Improvements for Both ERT-Naïve and ERT-Switch Patients, Consistent With 6MWT

Other Motor Function Tests: Month 6

Patients	Timepoint	4 Stair Climb Mean (SD) (sec)	Timed Up and Go Mean (SD) (sec)	10M walk Mean (SD) (sec)
Cohort 3:	Baseline	3.9 (0.6)	8.9 (0.9)	6.9 (0.8)
ERT Naïve (n=2)	Change at Month 6	-0.3 (0.0)	-1.4 (0.4)	-0.5 (0.2)
Cohort 1:	Baseline	4.4 (3.1)	11.0 (7.7)	7.5 (3.5)
ERT Switch (n=7)	Change at Month 6	-1.1 (1.3)	-1.9 (2.8)	-0.04 (1.6)



Cohort 2 Muscle Strength Testing at Month 6 (n=1)

Substantial Improvement Observed in Shoulder and Elbow Strength in First Non-Ambulatory ERT-Switch Patient with Available Data at Month 6

Quantitative Muscle Testing (QMT) - Dynamometer

Assessment	Elb Fle	ow ex		ow nsion		ulder Iction		lder ction	Scoring Measurement of force
	Right	Left	Right	Left	Right	Left	Right	Left	production in pounds as
Baseline	1.0	0.9	1.2	1.1	0.8	0.5	1.3	0.9	measured by dynamometer
Month 6	4.1	3.3	3.5	3.2	2.8	0.0	3.3	3.6	
CFBL	+3.1	+2.4	+2.3	+2.1	+2.0	-0.5	+2.0	+2.7	

Manual Muscle Testing (MMT)*

Assessment	Elb Fle	ow ex		ow nsion		ulder Iction	Scoring 1. Visible muscle movement, but no movement at the
	Right	Left	Right	Left	Right	Left	joint
Baseline	2	2	2	2	2	2	 Movement at the joint, but not against gravity Movement against gravity, but not against added
Month 6	4	3	4	3	2	2	resistance 4. Movement against resistance, but less than normal
CFBL	+2	+1	+2	+1	0	0	5. Normal strength

*R/L shoulder abduction by MMT not assessed at M6



Forced Vital Capacity (FVC) Summary at Month 6 (n=8)*

FVC Results Show Improvement in ERT-Naïve Patients (Mean +3.0%) and Stability in ERT-Switch Patients (Mean +0.3%) at Month 6

FVC (% Predicted): Month 6

Cohort	Baseline Mean (SD)	Absolute Change at Month 6 Mean (SD)
Cohort 3 ERT Naïve (n=2)	51 (27)	+3 (0)
Cohort 1 ERT Switch (n=6)*	51 (17)	+0.3 (3)

FVC increased in 2/2 ERT-Naïve patients and 3/6 ERT-Switch patients

*FVC results not available for 1 subject at month 6



Other Pulmonary Function Tests at Month 6 (n=8-9)*

MIP increased and MEP decreased in ERT-naïve patients, MIP and MEP both increased in ERT-switch patients

Other Pulmonary Function Tests: Month 6

Patients	Timepoint	MIP Mean (SD)	MEP Mean (SD)
Cohort 3:	Baseline	45.5 (27.6)	57.5 (9.2)
ERT Naïve (n=2)	Change at Month 6	+8.5 (3.5)	-4.5 (17.7)
Cohort 1:	Baseline	35.4 (11.3)	69.5 (21.2)
ERT Switch (n=6-7)*	Change at Month 6	+1.0 (5.2)	+15.5 (25.4)

*MEP results not available for 1 patient at month 6



Functional Data Summary (n=10)

• Muscle function at Month 6

- Muscle function improved in 9/10 patients
- Mean 6MWT distance improved in both naïve (+52 Meters) and ERT-switch (+38 Meters) patients (8 out of 9)
- Other motor function tests in ambulatory patients consistent with 6MWT
- First non-ambulatory patient showed significant improvements in muscle strength tests

Pulmonary function at Month 6

- FVC increased in ERT-naïve patients (mean +3.0%) and was stable in ERT-switch patients (mean +0.3%)
- MIP and MEP generally consistent with FVC





Biologics Manufacturing Capabilities



Pompe Phase 1/2 Study ATB200-02 Data Cascade

On Track to Report Full Data Set in 3Q17

Pompe Milestones in 2017







SD-101 for Epidermolysis Bullosa

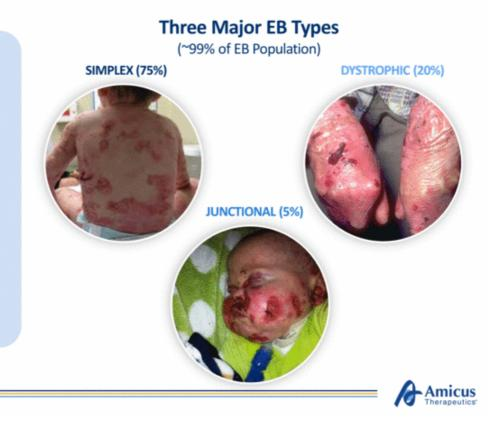
Potential First-in-Class Treatment

EB Disease Overview

Rare, Devastating, Connective Tissue Disorder with No Approved Treatments

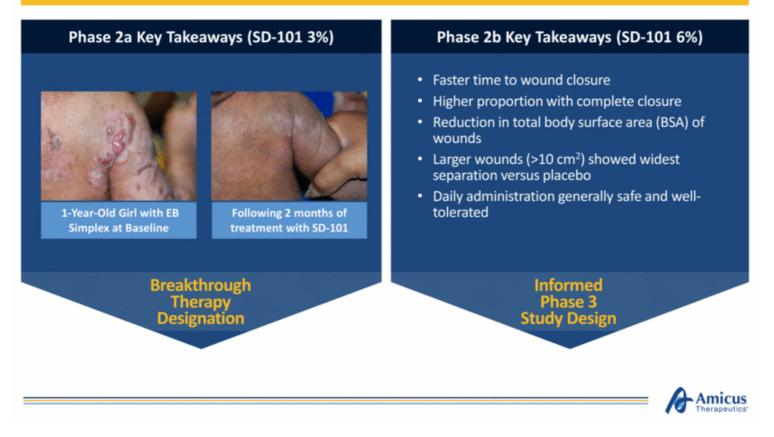


- Multiple genes cause disease
- Can affect internal organs
- Can be fatal
- Wounds can lead to lifethreatening infections
- · Diagnosis: infancy to adulthood
- 30,000 40,000+ diagnosed in major global regions
- \$1B+ potential market



Proof of Concept Findings

Phase 2 Results Informed Phase 3 Design



Phase 3 ESSENCE Study - Delivering on Our EB Vision

Phase 3 Study Overenrolled (>160 Patients) with Top-Line Data On Track for 3Q17



SD-005 Study Design Optimized

- Sample size of up to 150 patients
- Larger baseline target wound size
- Time to wound closure endpoint elevated

Status

- 95%+ participation in extension study
- Study overenrolled (>160 patients)
- Top-line data anticipated 3Q17



Cyclin-Dependent Kinase-Like 5 (CDKL5) Deficiency

Preclinical Development Underway for a Rare, Devastating, Genetic Neurological Disease with No Approved Treatments

Disease Overview

- Genetic mutations in CDKL5 gene result in deficient protein essential for normal brain development
- Persistent, spontaneous seizures starting in infancy
- Severe impairment in neurological development
- Most affected children cannot walk, talk or care for themselves
- May include scoliosis, visual impairment, sensory issues, and gastrointestinal complications
- >1,200 documented cases worldwide¹
- Patient identification rising significantly

1. LouLouFoundation.org







Financial Summary & Key Milestones

Financial Summary & Guidance

Strong Balance Sheet with \$279.8M Cash at 3/31/17 and Cash Runway Into 2H18

Financial Position	March 31, 2017
Cash	\$279.8M
Debt	\$250M
FY17 Net Operating Cash Flow Guidance	\$175-\$200M
FY17 Net Cash Spend Guidance*	\$200-\$225M
Cash Runway	2H18
Capitalization	March 31, 2017
Shares Outstanding	142,829,530

*Includes third party milestone payments and capital expenditures



Key Anticipated Milestones in 2017

	2017	
Fabry Disease (Galafold)	 300 patients on reimbursed Galafold by YE17* Japan NDA submission in 2Q17 	
Pompe Disease (ATB200/AT2221)	 Phase 1/2 data cascade in 2Q and 3Q Meetings with U.S. and EU regulators 	
Epidermolysis Bullosa (EB) (SD-101)	• Phase 3 top-line data 3Q17	
Strong Balance Sheet	 Significant revenue contribution Cash runway into 2H18 	
*Commercial and Expanded Acc	ess Programs (EAPs)	

Thank You

